# ALINEA

## garden stool

The garden stool is best described as robust and honest. The concave seat made of solid ash wood rests on a steel base with rounded edges.


The lower model of the garden stool matches the classic garden table, while the higher model serves as a

Use it for an intimate evening at a table for two or in larger numbers for a movie night at the park – its high-quality workmanship ensures stability and comfort. You can sit on it for hours!

For longevity, damaged slats can be replaced individually.






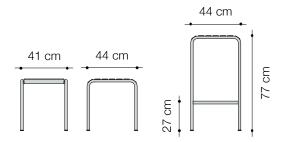








# ALINEA



## garden stool

#### **Dimensions**

Garden stool: 41 x 44 x H. 46 cm Bar stool: 41 x 44 x H. 77 cm

### **Technical information**

**Frame**: Galvanized round steel profile, optionally enamel coated, with sliders in aluminium or plastic.

**Slats**: Solid ash wood, natural dip impregnated or varnished in colour.

Colours & finishes: A: Tomato red RAL3013 / B: Fir green RAL6009 / C: Slate grey RAL7015 / D: Pure white RAL9010 / E: Ash natural / H: Bluegrey SIKKENS 20.40 / R: Reseda green RAL6011 /

 $\textbf{S} : \mbox{Pastel turquoise RAL6034} \ / \ \textbf{T} : \mbox{Chestnut brown RAL8015} \ / \ \textbf{U} : \mbox{Pebble grey RAL7032}$ 



С

В

D

Н

R

Т